



# FITEL Fusion Splicer Accessories and Consumables




















FURUKAWA ELECTRIC

# **S42X Fusion Splicer Tool Kits**

The S42X Series Fusion Splicer Tool Kit contains all of the necessary tools required for optical fusion splicing in a rugged carrying case. The durable carrying case features separate compartments for organizing tools and consumables.

Description		Model		Qty
	S422	S423	S424	
S210 Single Fiber Stripper	V	~	~	1
Carrying case	<b>~</b>	~	~	1
250cc Polyethylene bottle with siphon				1
Cleaning cotton for optical fiber				1
Cotton stick for cleaning V-groove, lens, mirror	~	~	~	1
Blower brush for cleaning V-groove, lens, mirror	~	~	~	1
Precision screw driver set and hexagonal wrench set	~	~	~	1
Electrode sharpener	V	~	~	2
S310 Single Fiber Cleaver	V			1
S326A Hand-Held High Precision Cleaver		~	~	1
S218R Thermal Stripper			~	1



# **S210 Single Fiber Stripper**

The FITEL S210 Single Fiber Stripper is designed to strip 0.25 mm as well as 0.9 mm diameter fiber. This easy to use stripper has a 20 mm wide base with the blade located in the center to ensure safe longitudinal stripping.

#### APPLICABLE OPTICAL FIBER:

Silica glass-based optical fibers, single fiber, 0.25 mm and 0.9 mm coating diameter, 0.125 mm clad diameter.

Dimensions	20 W × 80 D × 26 H mm
Weight	70 g



### S310 and S315 Single Fiber Cleavers

The FITEL S310 and S315 Single Fiber Field Cleavers are designed for cleaving fiber in the field quickly and easily. The S310 and S315 Field Cleavers can accommodate 0.25 mm and 0.9 mm coating diameters and their small lightweight size makes them the perfect addition to any field splicing system. The S310 and S315 field cleavers require some skill to achieve the desired cleave angle and may not be appropriate for some splicing applications. The S310 is specifically designed to cleave fiber in the field accurately to a 16 mm length. The S315 has a graduated scale, which allows for cleave lengths of 5 to 20 mm.

#### **APPLICABLE OPTICAL FIBER:**

Silica glass-based optical fibers, single fiber, 0.25 mm and 0.9 mm coating diameter, 0.125 mm clad diameter.

#### **MODELS:**

 $\ensuremath{\mathsf{S310}}$  : For cleaving 16 mm length

S315 : For cleaving 2 to 20 mm length adjusting with scale

d diameter.	and	San	Trees only	me file	
Dimensions	3 20 W × 125 D × 42 H mm				
Weight	65 g	4 /			
				4. 1. 1. 1.	
			9	& Landing Control of the Control of	
				William a g	
		\$310		9315	

# **S91X Temporary Fiber Aligner**


Designed as a jig for temporary jointing the fibers for measuring transmission loss or for experimental purposes. A simple procedure to strip, clean, cleave and load the fiber makes a temporary jointing with a typical average loss of 0.25 dB for SM fiber (when using matching oil).

P/N	Description	Qty
S91X	Main Body	1
-	Operation Manual	1

#### **SPECIFICATIONS:**

Fiber Type	SM, MM (Single Fiber)	
Insertion	0.25 dB (with matching gel)	
Dimensions	50 W $ imes$ 55 D $ imes$ 33 H mm	
Weight	350 g	

ı	Model	<b>Dia.of Applicable Fibers</b>	Qty
	S911	$0.90 \times 0.90$	1
	S912	$0.90 \times 0.40$	1
	S913	$0.40 \times 0.40$	1
	S914	$0.40 \times 0.25$	1
	S915	$0.25 \times 0.25$	1
_	S916	$0.25 \times 0.90$	1



# **S220A Optical Ribbon Fiber Separator**

Designed to initiate separating 2 to 12-fiber ribbons into single fibers. After shaving with S220A, the ribbon fiber can be easily separated by fingers into single fibers. Compact carrying case included as standard.

#### **APPLICABLE OPTICAL FIBER:**

2 to 12 fiber ribbons with the thickness of 0.30  $\sim$  0.40 mm

Dimensions	55 W × 30 D × 22 H mm
Weight	100 g

#### Caution

Do not use the S220A on live fiber or for a mid-span strip. Discard the section of the fibers to which the S220A was applied before splicing or reconnecting the exposed fibers.

FITEL NO.77
-------------

P/N	Description	Qty
S220A	Optical Ribbon Fiber Separator	1
FTS-B013	Operation Manual	1

# **S233 Optical Ribbon Fiber Splitter**

FITEL S233 Ribbon Splitter splits 4, 8, 12, and 24-fiber ribbons more easily, quickly, and accurately than ever before. Another great Fitel fusion splicing accessory from Furukawa Electric.

#### **KEY FEATURES:**

- ·Small, simple, and compact design for field use
- ·All-metal body for maximum durability
- •Interchangeable fiber guides for different ribbon sizes
- •No tools required to change fiber guides

#### **APPLICABLE OPTICAL FIBER:**

0.125 mm cladding diameter; 4/8/12/24-fiber ribbons; 0.25 mm pitch; 0.30 to 0.40 mm thickness; UV-cured acrylic resin coating\*

\*S233 may not work satisfactorily with some ribbon fiber coating materials.

Dimensions	115 W × 20 D × 20 H mm
Weight	95 g



#### Models:

(see below for Fiber Guide descriptions) **\$233A**: Fiber Guide A is included as standard

**\$233B**: Fiber Guide B is included as standard **\$233C**: Fiber Guide C is included as standard

#### Cautior

Do not use the S233 on live fiber or for a mid-span strip.
Discard the section of the fibers to which the S233 was applied before splicing or reconnecting the exposed fibers.

#### STANDARD PACKAGE:


P/N	Description	Qty	Notes		Model	
				S233A	S233B	S233C
S233X-01	Main Body**	1	All-metal base body for all fiber guides	V	<b>V</b>	~
S233X-02	Cleaning Brush	1	Tool to remove fiber jacket waste	<b>V</b>	V	~
S233X-03	Carrying Case	1	Clear; holds all standard components	<b>V</b>	<b>V</b>	~
S233X-11	Fiber Guide A	1	Obverse: 4-fiber ribbon > 2 x 2-fiber ribbons Reverse: 4-fiber ribbon > 3-fiber ribbon & single-fiber	~	_	_
S233X-12	Fiber Guide B	1	Obverse: 4-fiber ribbon > 2 x 2-fiber ribbons Reverse: 8-fiber ribbon > 2 x 4-fiber ribbons	_	~	_
S233X-13	Fiber Guide C	1	Obverse: 12-fiber ribbon > 2 x 6-fiber ribbons Reverse: 24-fiber ribbon > 2 x 12-fiber ribbons	_	_	~
S233X-82	Operation Manual	1	Operation Manual	<b>✓</b>	~	<b>V</b>

<sup>\*\*</sup>Not sold individually

# **S612 Ribbon Forming Fixture**

Designed to form a ribbon-like fiber with 2 to 12 single fibers. S612 offers a high efficient simultaneous fiber splice with FITEL ribbon fusion splicers.

- ·Easy to operate
- ·Smallest fixture in the industry
- Consumables are adhesive only



#### **SPECIFICATIONS:**

Applicable Optical Fiber	2 to 12 fiber ribbons
Dimensions	120 W × 60 D × 58 H mm
Weight	400 g

#### STANDARD PACKAGE:

P/N	Description	Qty	
S612	Ribbon forming fixture	1	
S611-04	Adhesive	50 ml × 2 bottles	
FTS-B010	Operation Manual	1	

# **S903 Ultra Sonic Cleaner**

#### **FEATURES:**

- Perfect fiber cleaning solution to go with FITEL S18x series
- •Can clean 2 fibers at the same time
- •The height of the holder stand can be adjusted according to the amount of alcohol
- •RoHS compliant

#### **SPECIFICATIONS:**

Item	Specification	Notes	
Applicable Fibers	Quartz optical fiber		
Applicable Holders	S709, S710, S710LDF, S712		
Fibers Cleave Length	3 to 10 mm	Length between Holder to Fiber tip : 13 mm	
Dimension	Ultrasonic Cleaner: 193 W × 116 D × 118 H mm Cleaner Adapter: 114 W × 114 D × 80.5 H mm		
Weight	Ultrasonic Cleaner + Cleaner Adapter : 1150 g Ultrasonic Cleaner : 950 g		
Operating Environment	5 to 45°C	Maker Specification	
Storage Environment	-30 to 75°C	Maker Specification	
Humidity	20 to 80%	Maker Specification	
Power Source	AC 120 or 220 V (50 / 60 Hz)		
Safety Timer	5 minutes	Maker Specification	




#### STANDARD PACKAGE:

Item	P/N	Description	Qty
S903 A-sets	S903-A	Cleaner Adapter Operation Manual Ultrasonic Cleaner (120 V)	1
S903 B-sets	S903-B	Cleaner Adapter Operation Manual Ultrasonic Cleaner (220 V)	1

#### **Protection Sleeves**

FITEL offers a wide variety of protection sleeves to accommodate single and ribbon fiber. FITEL's protection sleeves come in ribbon, standard, slim, mini, and macro sizes. They are composed of an outer an inner sleeve reinforced by an internal member made of stainless steel or ceramics.



#### MODEL, SPECIFICATION AND APPLICABLE FIBER:

Model	Applicable fiber	Length	Material of strength member	Pieces / pack
S921	Single fiber, 0.25-0.9 mm coating diameter	60 mm	Stainless steel	25
S921DC	Drop/Indoor cable	60 mm	Stainless steel	25
S922	Single fiber, 0.25-0.9 mm coating diameter	40 mm	Stainless steel	25
S924	Single fiber and up to 8-fiber ribbon	40 mm	Quartz	25
S927A	Single fiber and up to 8-fiber ribbon	40 mm	Ceramic	100
S927B	Single fiber and up to 12-fiber ribbon	40 mm	Ceramic	100
S928A-20	Single fiber 0.25-0.4 mm	20 mm	Stainless steel	100
S928A-25		25 mm	Stainless steel	100
S928A-35		35 mm	Stainless steel	100

#### **Contact Us:**

#### FURUKAWA ELECTRIC CO., LTD.

# **Head Office:** 2-3, Marunouchi 2-chome,

Chiyoda-ku, Tokyo, 100-8322, Japan TEL: + 81 3 3286 3227 FAX: + 81 3 3286 3978 www.furukawa.co.jp comsales@ho.furukawa.co.jp

# Europe: Furukawa Electric Europe, Ltd.

3rd Floor, Newcombe House 43-45 Notting Hill Gate, London W11 3FE U.K. TEL: + 44 20 7313 5320 FAX: + 44 20 7313 5310 www.furukawa.co.uk splicers@furukawa.co.uk

# North & South America: OFS Fitel, LLC

2000 Northeast Expressway Norcross, Georgia 30071, U.S.A TOLL FREE: +1 866 452 9516 TEL: +1 678 783 1090 FAX: +1 678 783 1093 www.ofsoptics.com splicers@ofsoptics.com

#### China: Furukawa Shanghai, Ltd. Beijing Branch

Room 1108A, Beijing Jing guang Centre, Hujialou, Chaoyang District, Beijing, China TEL: + 86 10 8591 0608 FAX: + 86 10 8591 0609 www furukawa-sh cn

#### South East Asia: Furukawa Electric Singapore Pte. Ltd.

10 Anson Road, #25-08 International Plaza, Singapore 079903

Tel: + 65 6328 9870 Fax: + 65 6224 2362

#### Export Control Regulations

The products and/or technical information presented in this publication may be subject to the application of the Foreign Exchange and Foreign Trade Act and other related laws and regulations in Japan. In addition, the Export Administration Regulations (EAR) of the United States may be applicable. In cases where exporting or reexporting the products and/or technical information presented in this publication, customers are requested to follow the necessary procedures at their own responsibility and cost. Please contact the Ministry of Economy, Trade and Industry of Japan or the Department of Commerce of the United States for details about procedures.

<sup>\*</sup> Furukawa Electric reserves the right to improve, enhance, or modify the features and specificactions of FITEL products without prior notification.

<sup>\*</sup> Company and product names appearing in this catalogue are resisterd marks or trademarks of respective companies.

<sup>\*</sup> This catalogue is printed using environmentally friendly paper and ink.